





Rockton, Illinois 61072 800-255-0626 Phone 815-624-8333 Fax 815-624-8000 www.taylor-company.com e-mail: info@taylor-company.com Item No. \_\_\_\_\_

# 8756P Soft Serve Freezer

Twin Twist, Horizon® Mix Delivery System

# **Features**

Offer all the popular soft serve variations from low or non-fat ice creams to custards, yogurt and sorbet. Serve two separate soft serve flavors, or an equal combination of both in a twist. The Horizon® Mix Delivery System offers high capacity in a pressurized system with consistent overrun and simplified operation.

# **Freezing Cylinder**

Two, 3.4 quart (3.2 liter).

# **Refrigerated Mix Storage Cabinet**

Lower front mix cabinet is independently refrigerated to maintain mix below 41°F (5°C). Door is hinged on the right. Two, 9 gallon (34.1 liter) mix tanks. The Horizon® Mix Delivery Systems deliver the precise amount of air and mix to the freezing cylinder.

### **Indicator Lights**

Mix Low light alerts the operator to add mix. When the Mix Out light flashes, the unit shuts down automatically to prevent damage.

### **Electronic Controls**

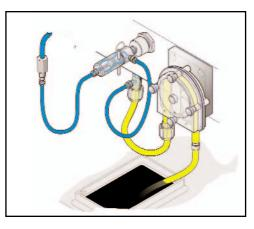
Finished product quality is monitored by Softech<sup>™</sup> controls that measure viscosity.

### Standby

During long no-use periods, the Standby feature maintains safe product temperatures in the freezing cylinder.

### Horizon® Mix Delivery System

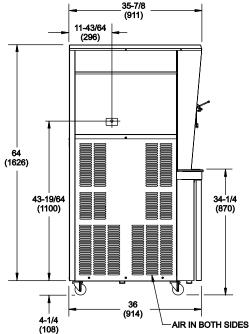
Easy to clean and offers reliable overrun control. Simple overrun adjustment from 25 to 70% (depending on mix formulation). Ability to dispense higher butterfat or fruit products with pulp.

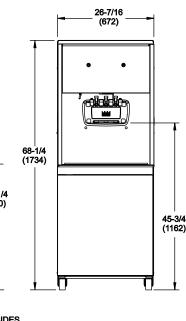


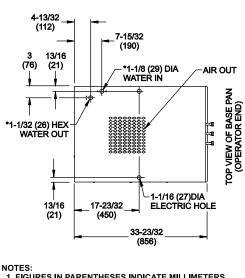
International Office Taylor Company S.r.I. Roma, Italy Tel: **+39-06-420-12002** Fax: +39-06-420-12034 e-mail: romeoff@taylor-company.com

ISO 9001:2000 Registered Firm

# 8756PSoft Serve Freezer







1. FIGURES IN PARENTHESES INDICATE MILLIMETERS. 2. \*FOR WATER COOLED UNITS ONLY.

Weights	lbs.	kgs.		
Net	855	387.8		
Crated	995	451.3		
	cu. ft.	cu. m.		
Volume	79.9	2.26		

Dimensions	in.	mm.
Width	26-7/16	672
Depth	36	914
Height	68-1/4	1734
Floor Clearance	4-1/4	108
*Mounted on standard as	atara	

\*Mounted on standard casters

Electrical	Fuse	imum Size Right	Mini Circuit A Left	imum Impacity Right	Poles (P) Wires (W)
208-230/60/1 Air	40	35	32	24	2P 3W
208-230/60/1 Water	40	35	29	24	2P 3W
208-230/60/3 Air	30	25	25	18	3P 4W
208-230/60/3 Water	30	25	23	18	3P 4W
380-415/50/3N~ Air	15	9	15	8	4P 5W

This unit may be manufactured in other electrical characteristics. Refer to the local Taylor Distributor for availability.

(For exact electrical information, always refer to the data label of the unit.)

Bidding Specs						
Electrical: Volt			Hz		ph	
Neutral: 🗆	Yes	□No	Cooling:	🗆 Air	□ Water	

Options:

# 

# **Specifications**

### Electrical

Two dedicated electrical connections are required. See the Electrical chart for the proper electrical requirements. Manufactured to be permanently connected. Consult your local Taylor distributor for cord & receptacle specifications as local codes allow.

### **Beater Motor**

Two, 1.5 HP.

### **Refrigeration System**

Two, 9,500 BTU/hr. R404A Mix Cabinet, 1,100 BTU/hr. R404A. (BTUs may vary depending on compressor used.)

#### Air Cooled

Minimum 3" (76 mm) around all sides and 12" (305 mm) on top. Minimum air clearances must be met to assure adequate air flow for optimum performance.

### Water Cooled

Water inlet and drain connections under side of base 1/2" FPT.

# **Options**

- Cone Dispenser
- Draw Valve Lock Kit
- Sneeze Guard
- Syrup Rail Kit (side mount)

Continuing research results in steady improvements; therefore, these specifications are subject to change without notice.

Taylor Company,A Division of Carrier Commercial Refrigeration, Inc.Rockton, Illinois 61072815-624-8333800-255-0626Fax 815-624-8000www.taylor-company.com